

# High Linearity & Variable Gain NiGMa Matrix Router

32 x 32 L-band signal routing evolves to new heights



Front View of Model NGMC-30 showing touch screen

ETL's popular high performance NiGMa L-band **combining (fan-in)** matrix evolves to set new benchmarks for RF performance and leading edge technologies.

The next generation of NiGMa matrix focuses on **improved** resilience and performance the impact of failure is minimised throughout the unit. The NGMC-30 matrix joins the existing NiGMa range by providing high linearity and variable gain.

As ETL customers use matrices in mission-critical applications, we understand the importance of redundancy and hot swap. Input and output cards, power supplies, CPU controller cards, fans and the new VGA human interface can all be **hot swapped**.

**New Matrix** design means there is one card associated with each input and each output – so failure of a card only affects one channel. For broadcasters, satellite operators and the defence sector, this provides exceptional resilience. The refined design offers rugged dual redundant power supplies with simple front access, enhanced CPU change-out, hot-swap fans and new card connectors. **Web Browser Interface** is standard on an NGMC-30.

Improved RF performance of the NiGMa which provides superior Isolation, frequency response or flatness, and 1 dB GCP levels – helping our customers ensure that their overall RF chain signal performance is optimised.

**Self Diagnostics** with continuous monitoring (and reporting) of amplifier status, PSU status (including temperature), fan speed and internal communications is included as standard. Any problems are rapidly identified and hot swap means they can be addressed in minutes.

















RF Engineering and Custom Build

32x32 NiGMa L-band high linearity & variable gain Matrix Router

## **NEW FEATURES:**

A number of new features have been introduced to the NiGMa matrix, including those described below:

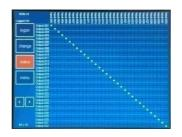
**Fast Matrix Card Changeout** from front and rear



On board log records all routing changes for each user



Touchscreen VGA control with security log on for up to 10 users



Aliases (10 character) on front screen to identify signal sources



### **FLEXIBILITY**

The Enigma Matrix can be adapted and grown to a number of different sizes

Master Matrix offers routing control from touch screen or remotely

All modules offer hot-swap CPUs and PSUs for peace of mind



Front View

Hot-Swap InputOutput MatrixCards on allmodules offereasy expansion

Active Splitter & combiners offer patch panel & gain options




RF Engineering and Custom Build

32x32 NiGMa L-band high linearity & variable gain Matrix Router

## Resilience

#### Resilience is designed-in

The NiGMa matrix has been designed with resilience in mind. The impact of component failure is minimised and all active components can be hot swapped. Problems are rapidly identified and can be easily sorted out.





#### Minimal impact from card failure

One card per input and one card per output mean that the impact of card failure is minimised. Cards can be hot-swapped, and hot expansion can take place in single increments.



The matrix contains dual redundant CPU's which both operate in parallel. If one CPU fails the other automatically becomes the master. CPU's can be hot-swapped.






#### Minimal impact from PSU failure

Dual redundant PSU's can be hot-swapped.

#### Rapid diagnosis of problems

The matrix continuously monitors the conditions of amplifiers, CPUs and PSUs. Any faults are immediately reported through the front panel and remotely. Alarms report the specific faults down to component level.





RF Engineering and Custom Build

32x32 NiGMa L-band high linearity & variable gain Matrix Router

#### Technical specifications and operating parameters

RF Parameters					
Capacity		32 inputs x 32 outputs			
Routing		Combining, non blocking		Many inputs can be routed to each output	
Frequency Range		850-2150MHz (L-band)			
RF Connectors		50 <b>Ω</b> BNC	75 <b>Ω</b> BNC	75Ω F-type	50Ω SMA
Flatness	850-2150MHz	±1.5 dB	±1.75 dB	±2 dB	±1.25 dB
	Any 36MHz	±0.25 dB	±0.50 dB	±0.50 dB	±0.25 dB
Input Return Loss		14 dB typ	12 dB typ	10 dB typ	16 dB typ
Output Return Loss		14 dB typ	12 dB typ	12 dB typ	16 dB typ
	Gmax	5 ± 0.5 dB		nominal, mean across band	
Gain	Gmin	-5 ± 0.5 dB			
	Gain Control Steps	0.5 ± 0.1 dB			
1dB Compression		>8 dBm		10 dBm typically	
Noise Figure		25 dB		28 dB worst case	
Isolation	I/P-O/P	60 dB			
	I/P-I/P	70 dB			
	O/P-O/P	70 dB			

Power		
AC Power	85-264Vac 50/60Hz	Fused 2A
PSU	Dual redundant	Diode OR
Hot-swap PSU	Yes	

Environmental		
Operating temperature	0 to 45°C	
Location	Indoor use only	
Storage temperature	-20°C to +75°C	
Humidity	85% non-condensing	

Physical		
Dimensions	6U high x 450mm deep x 19" wide	
Weight	35 kg Fully Populated	
Colour	White 00-E-55 semi-gloss	

System Control				
Local Control	Touch screen & VGA Display			
Remote Connection	Via RS232/RS485 and RJ45 Ethernet			
SNMP Traps	For alarms & monitoring			
Comms/Power Failure	Retains settings			
Remote Control Software	Available			
Web Browser Interface	Standard			

Key Features		
Input Splitter Cards	One Card per input	
Output Switch Cards	One Card per output	
Matrix Cards	Single, Hot-swap	
CPU	Dual redundant, Hot-swap	
PSU	Dual redundant, Hot-swap	
Self Diagnostics	Continuous Monitoring	







